Vinton County: Children Services Profile

County Demographics 2022

Population		12,790	
Race	White African American Multi-racial Other	96% 0% 4% 0%	
Ethnicity (% Hispanic))	0%	
Child Population		2,775	
Per Capita Income	\$	27,587	
Poverty Rate	All Ages Children	19% 24%	
Grandparents Raising Grandchildren 13			

Agency Response SFY 2023

Reports Scre	ened-In by Agency	128
Ву Туре	Physical Abuse	23%
	Neglect	25%
	Sexual Abuse	9%
	0%	
	19%	
Famil	21%	
By Category	Abuse or Neglect (Traditional Response)	20%
	Abuse or Neglect (Alternative Response)	59%
	Dependency	14%
	Family in Need of Services	7%

Cases Transferred to Ongoing

Children in Custody	SFY 2022	SFY 2023	Change
Total in custody anytime during year	35	43	23%
Rate per 1,000 children	12.6	15.5	23%

Permanency

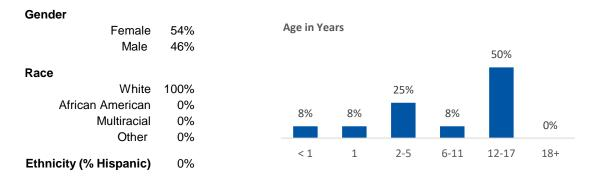
Children who gained			
permanency through	SFY 2022	SFY 2023	Change
Reunification	3	11	267%
Guardianship	0	0	-
Custody to Relative	3	1	-67%
Adoption	2	1	-50%
Children waiting to be adopted	7	4	-43%
Youth Aged Out of Care			
	SFY 2022	SFY 2023	Change
Number Aged Out	0	3	-

PCSAO Factbook: State and County Profiles

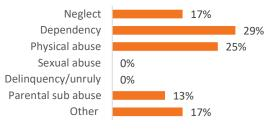
31

Children Served	On 7/1/2022		On 7/1/202	On 7/1/2023	
Total	57		87		
In Custody	26	46%	24	28%	
In Home	31	54%	63	72%	

Profile of Children in Custody on 7/1/2023

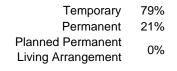


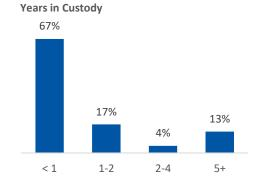
Primary Reason for Removal



Placement Type 83% Licensed foster home 0% Kinship home 4% Residential facility 8% Adoptive placement 4% Ind. Living/Other 0%

Type of Custody





Profile of Children in Home on 7/1/2023

Gender Female	52%	Age in Years				
Male	48%					40%
Race					27%	
White	100%			22%		
African American	0%		10%			
Multiracial	0%	2%				
Other	0%					
Ethnicity (% Hispanic)	2%	< 1	1	2-5	6-11	12-17



Contact Information South Central Ohio Job & Family Services, 475 Western Avenue, Chillicothe, OH 45601, (740) 773-2651

For data sources and notes, go to https://www.pcsao.org/pdf/factbook/2023/Sources.pdf