June 2023

PCSAO Factbook: State and County Profiles

Union County: Children Services Profile

County Demographics 2022

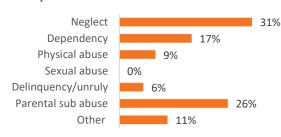
Population	63,4	111			
Race	White 8 African American Multiracial Other	38% 3% 4% 6%			
Ethnicity (% Hispanic)	2%			
Child Population	15,	345			
Per Capita Income	\$48,025				
Poverty Rate	All Ages Children	5% 6%			
Grandparents Raising Gran	dchildren	248			
Agency Response SFY 2023					
Reports Screened-In by Age	ency		277		
By Type Family in Need of Se	ype Physical Abuse 27% Neglect 11% Sexual Abuse 8% Emotional Maltreatment 1% Multiple Allegations 28% Family in Need of Services, Dependency, Other 20%				
-	glect (Traditional Response) 21% glect (Alternative Response) 58% Dependency 12% Family in Need of Services 9%				
Cases Transferred to Ongoing 37					
Children in Custody	SFY 2022	SFY 2023	Change		
Total in custody anytime during ye Rate per 1,000 childr		58 3.8	-6% -6%		
Permanency					
Children who gained permanency through Reunification Guardianship Custody to Relative Adoption	SFY 2022 21 0 0 3	SFY 2023 4 3 10 4	Change -81% - - - 33%		
Children waiting to be adop	ted 7	9	29%		
Youth Aged Out of Care	SFY 2022	SFY 2023	Change		
Number Aged Out	3	0	-100%		

Children Served	On 7/1/2022		On 7/1/2023	3
Total	91		119	
In Custody		35%	35	29%
In Home	59	65%	84	71%

Profile of Children in Custody on 7/1/2023

Gender Female Male	46% 54%	Age in Ye	ars				
Race						43%	
White	77%			23%	26%		
African American	3%						
Multiracial	20%	3%	6%				0%
Other	0%						
Ethnicity (% Hispanic)	0%	< 1	1	2-5	6-11	12-17	18+

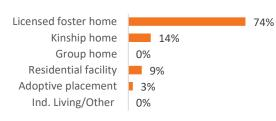
Primary Reason for Removal

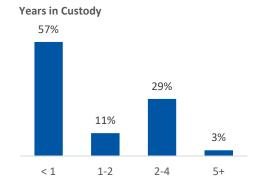


Type of Custody









Profile of Children in Home on 7/1/2023

Gender Female	Age in Years	Age in Years					
Male Race	55%			26%	29%	32%	
White African American Multiracial Other	76% 4% 15% 4%	8%	5%				
Ethnicity (% Hispanic)	5%	<1	1	2-5	6-11	12-17	



Contact Information

Union County Human Services, 940 London Ave., Suite 1800 Marysville, OH 43040, (937) 644-1010