Preble County: Children Services Profile

County Demographics 2022

| Population | 2 | 10,929 |
|------------------------------------|------------------|--------|
| Race | White | 96% |
| | African American | 1% |
| | Multi-racial | 3% |
| | Other | 1% |
| Ethnicity (% Hispanic |) | 1% |
| Child Population | | 9,045 |
| Per Capita Income | \$ | 33,627 |
| Poverty Rate | All Ages | 10% |
| | Children | 16% |
| Grandparents Raising Grandchildren | | 625 |

Agency Response SFY 2023

| Reports Screened-In by Agency | | 228 |
|---|---|-----|
| Ву Туре | Physical Abuse | 38% |
| | Neglect | 16% |
| | Sexual Abuse | 13% |
| | Emotional Maltreatment | 0% |
| | Multiple Allegations | 22% |
| Family in Need of Services, Dependency, Other | | 8% |
| By Category | Abuse or Neglect (Traditional Response) | 35% |
| | Abuse or Neglect (Alternative Response) | 57% |
| | Dependency | 3% |
| | Family in Need of Services | 5% |

Cases Transferred to Ongoing

| Children in Custody | SFY 2022 | SFY 2023 | Change |
|--------------------------------------|----------|----------|--------|
| Total in custody anytime during year | 143 | 126 | -12% |
| Rate per 1,000 children | 15.8 | 13.9 | -12% |

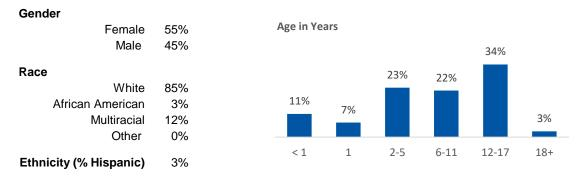
Permanency

| Children who gained | | | |
|--------------------------------|----------|----------|--------|
| permanency through | SFY 2022 | SFY 2023 | Change |
| Reunification | 22 | 30 | 36% |
| Guardianship | 0 | 1 | - |
| Custody to Relative | 21 | 12 | -43% |
| Adoption | 14 | 3 | -79% |
| Children waiting to be adopted | 26 | 28 | 8% |
| Youth Aged Out of Care | | | |
| | SFY 2022 | SFY 2023 | Change |
| Number Aged Out | 2 | 3 | 50% |

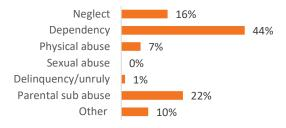
26

| Children Served | On 7/1/2022 | 2 | On 7/1/2023 | 3 |
|-----------------|-------------|-----|-------------|-----|
| Total | 119 | | 88 | |
| In Custody | 79 | 66% | 73 | 83% |
| In Home | 40 | 34% | 15 | 17% |

Profile of Children in Custody on 7/1/2023

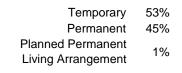


Primary Reason for Removal

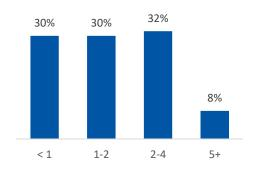




Type of Custody



Years in Custody



Profile of Children in Home on 7/1/2023

| Gender | |
|------------------------|-----|
| Female | 40% |
| Male | 60% |
| Race | |
| White | 93% |
| African American | 7% |
| Multiracial | 0% |
| Other | 0% |
| Ethnicity (% Hispanic) | 0% |



Contact Information

Preble County Job & Family Services, 1500 Park Ave., Eaton, OH 45321, (937) 456-6205

For data sources and notes, go to https://www.pcsao.org/pdf/factbook/2023/Sources.pdf