Noble County: Children <u>Services Profile</u>

County Demographics 2022

Population		14,216
Race	White African American	94% 4%
	Multiracial	1%
	Other	1%
Ethnicity (% Hispanic))	1%
Child Population		2,673
Per Capita Income	\$	28,676
Poverty Rate	All Ages	17%
	Children	21%
Grandparents Raising Grandchildren		

Agency Response SFY 2023

Reports Scre	ened-In by Agency	91
Ву Туре	Physical Abuse	34%
	Neglect	14%
	Sexual Abuse	16%
	Emotional Maltreatment	0%
	Multiple Allegations	22%
Famil	y in Need of Services, Dependency, Other	13%
By Category	Abuse or Neglect (Traditional Response)	41%
	Abuse or Neglect (Alternative Response)	46%
	Dependency	0%
	Family in Need of Services	13%

Cases Transferred to Ongoing

Children in Custody	SFY 2022	SFY 2023	Change
Total in custody anytime during year	9	10	11%
Rate per 1,000 children	3.4	3.7	11%

Permanency


Children who gained permanency through	SFY 2022	SFY 2023	Change
Reunification	0	1	
Guardianship	0	0	-
Custody to Relative	1	2	100%
Adoption	2	3	50%
Children waiting to be adopted	2	0	-100%
Youth Aged Out of Care			
	SFY 2022	SFY 2023	Change
Number Aged Out	1	0	-100%

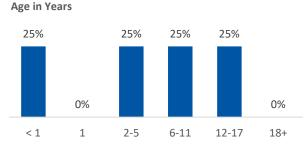
June 2023

13

Children Served	On 7/1/2022	2	On 7/1/202	3
Total	32		27	
In Custody	5	16%	4	15%
In Home	27	84%	23	85%

Profile of Children in Custody on 7/1/2023





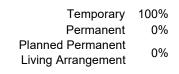
Primary Reason for Removal

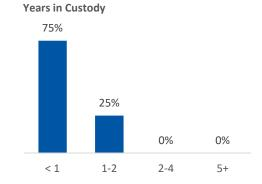


Placement Type

Licensed foster home				50%
Kinship home				50%
Group home	0%			
Residential facility	0%			
Adoptive placement	0%			
Ind. Living/Other	0%			

Type of Custody

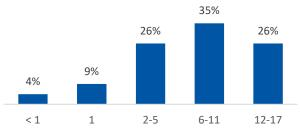




Profile of Children in Home on 7/1/2023

Gender	
Female	35%
Male	65%
Race	
White	91%
African American	0%
Multiracial	9%
Other	0%
Ethnicity (% Hispanic)	0%





Noble County Job & Family Services, 46049 Marietta Road, Caldwell, OH 43724, (740) 732-2392

For data sources and notes, go to https://www.pcsao.org/pdf/factbook/2023/Sources.pdf



Contact Information