Lucas County: Children Services Profile

County Demographics 2022

Population	43	30,014
Race	White African American	70% 19%
	Multi-racial	7%
	Other	4%
Ethnicity (% Hispanic)		8%
Child Population		98,043
Per Capita Income	9	34,399
Poverty Rate	All Ages	18%
	Children	25%
Grandparents Raising Grandchildren		

Agency Response SFY 2023

Reports Scre	ened-In by Agency	4,400
Ву Туре	Physical Abuse	27%
	Neglect	22%
	Sexual Abuse	8%
	Emotional Maltreatment	1%
	Multiple Allegations	28%
Family in Need of Services, Dependency, Other		11%
By Category	Abuse or Neglect (Traditional Response)	62%
	Abuse or Neglect (Alternative Response)	27%
	Dependency	1%
	Family in Need of Services	10%

Cases Transferred to Ongoing

Children in Custody	SFY 2022	SFY 2023	Change
Total in custody anytime during year	1,276	1,359	7%
Rate per 1,000 children	13.0	13.9	7%

Permanency

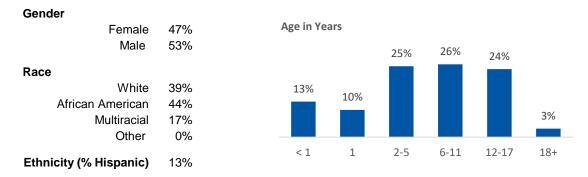
Children who gained			
permanency through	SFY 2022	SFY 2023	Change
Reunification	178	194	9%
Guardianship	0	2	-
Custody to Relative	194	175	-10%
Adoption	86	76	-12%
Children waiting to be adopted	140	143	2%
Youth Aged Out of Care			
	SFY 2022	SFY 2023	Change
Number Aged Out	24	24	0%

PCSAO Factbook: State and County Profiles

438

Children Served	On 7/1/2022	2	On 7/1/2023	
Total	1,406		1,441	
In Custody	802	57%	906	63%
In Home	604	43%	535	37%

Profile of Children in Custody on 7/1/2023

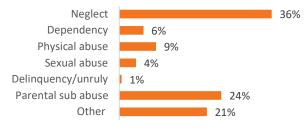


Age in Years

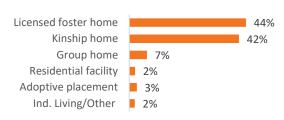
7%

< 1

Primary Reason for Removal



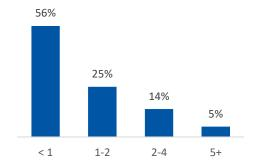
Placement Type



Type of Custody



Years in Custody



33%

6-11

23%

12-17

Profile of Children in Home on 7/1/2023

Gender	
Female	49%
Male	51%
Race	
White	44%
African American	36%
Multiracial	18%
Other	0%
Ethnicity (% Hispanic)	9%



9%

Contact Information

Lucas County Children Services, 705 Adam St., Toledo, OH 43604, (419) 213-3200

2-5

29%

9%

1

For data sources and notes, go to https://www.pcsao.org/pdf/factbook/2023/Sources.pdf