PCSAO Factbook: State and County Profiles

Highland County: Children Services Profile

County Demographics 2022

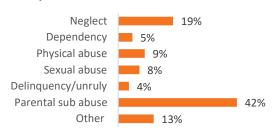
,	•					
Population		4	3,285			
Race	А	White frican American Multi-racial Other	95% 2% 3% 1%			
Ethnic	city (% Hispanic)		1%			
Child Popula	tion	•	0,302			
Per Capita In	come	\$2				
Poverty Rate		All Ages Children	15% 18%			
Grandparents	s Raising Grandc	hildren	496			
Agency Respons	e SFY 2023					
Reports Scre	ened-In by Agend	у		446		
By Type Famil	ly in Need of Servi	Sexual Emotional Maltrea Multiple Alleg	eglect Abuse atment ations	18% 19% 8% 3% 21% 28%		
By Category	Abuse or Neglect (Traditional Response) 40% Abuse or Neglect (Alternative Response) 32% Dependency 5% Family in Need of Services 23%					
Cases Transf	ferred to Ongoing	- 		75		
Children in Custo	ody	SFY 2022	SFY 2023	Change		
	nytime during year per 1,000 children	285 27.7	285 27.7	0% 0%		
Permanency						
Children who gained permanency through Reunification Guardianship Custody to Relative Adoption		SFY 2022 76 10 22 3	SFY 2023 67 3 28 13	Change -12% -70% 27% 333%		
Children wait	ting to be adopted	d 20	33	65%		
Youth Aged Out	of Care					
Number Aged	Out	SFY 2022 10	SFY 2023 8	Change -20%		
9						

Children Served	On 7/1/2022	2	On 7/1/2023		
Total	244		248		
In Custody	165	68%	159	64%	
In Home	79	32%	89	36%	

Profile of Children in Custody on 7/1/2023

Gender Female Male	45% 55%	Age in Yea	ars				
Race White	92%			26%	28%	30%	
African American Multiracial	1% 6%	8%	6%				3%
Other Ethnicity (% Hispanic)	0% 1%	< 1	1	2-5	6-11	12-17	18+

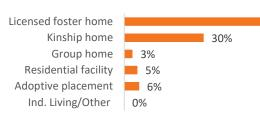
Primary Reason for Removal

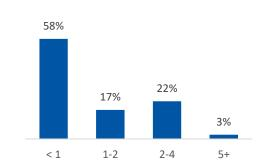


Type of Custody

77%	Temporary				
21%	Permanent				
2%	Planned Permanent				
270	Living Arrangement				







Years in Custody

Profile of Children in Home on 7/1/2023

Gender Female Male	52% 47%	Aį	ge in Years			37%	30%
Race White African American Multiracial Other	89% 2% 1% 0%		2%	9%	21%		
Ethnicity (% Hispanic)	0%		< 1	1	2-5	6-11	12-17

56%



Contact Information

Highland County Job & Family Services, 1575 North High Street, Suite 100, Hilsboro, OH 45133, (937) 393-4278

For data sources and notes, go to https://www.pcsao.org/pdf/factbook/2023/Sources.pdf