Harrison County: Children Services Profile

County Demographics 2022

Population	1	14,528
Race	White	95%
	African American	3%
	Multi-racial	2%
	Other	1%
Ethnicity (% Hispanic)	1	1%
Child Population		3,007
Per Capita Income	\$	30,163
Poverty Rate	All Ages	15%
	Children	22%
Grandparents Raising Grandchildren		126

Agency Response SFY 2023

Reports Scre	ened-In by Agency	106
Ву Туре	Physical Abuse	18%
	Neglect	23%
	Sexual Abuse	11%
	Emotional Maltreatment	4%
	Multiple Allegations	25%
Famil	y in Need of Services, Dependency, Other	13%
By Category	Abuse or Neglect (Traditional Response)	43%
	Abuse or Neglect (Alternative Response)	43%
	Dependency	8%
	Family in Need of Services	5%

Cases Transferred to Ongoing

Children in Custody	SFY 2022	SFY 2023	Change
Total in custody anytime during year	54	58	7%
Rate per 1,000 children	18.0	19.3	7%

Permanency

Children who gained			
permanency through	SFY 2022	SFY 2023	Change
Reunification	17	12	-29%
Guardianship	0	1	-
Custody to Relative	4	5	25%
Adoption	0	3	-
Children waiting to be adopted	4	6	50%
Youth Aged Out of Care			
	SFY 2022	SFY 2023	Change
Number Aged Out	3	3	0%

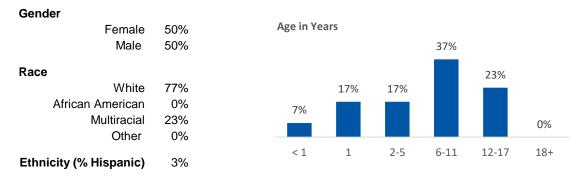
PCSAO Factbook: State and County Profiles

17

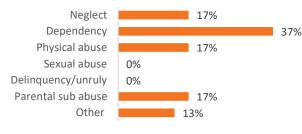
June 2023

Children Served	On 7/1/2022		On 7/1/202	3
Total	51		52	
In Custody	31	61%	30	58%
In Home	20	39%	22	42%

Profile of Children in Custody on 7/1/2023



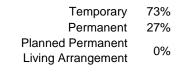
Primary Reason for Removal



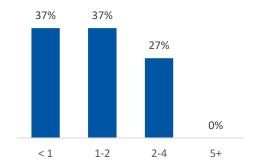
Placement Type

Licensed foster home Kinship home 0% Group home 0% Residential facility 10% Adoptive placement 0% Ind. Living/Other 0%

Type of Custody



Years in Custody



Profile of Children in Home on 7/1/2023

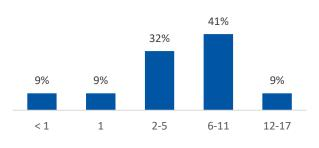
Gender	
Female	23%
Male	77%
Race	
White	68%
African American	0%
Multiracial	32%
Other	0%
Ethnicity (% Hispanic)	0%



Contact Information

Age in Years

63%



Harrison County Job & Family Services, 520 North Main Street, Cadiz, OH 43901, (740) 942-3015

For data sources and notes, go to https://www.pcsao.org/pdf/factbook/2023/Sources.pdf