Erie County: Children Services Profile

County Demographics 2022

Population	7	75,299
Race	White African American	83% 9%
	Multi-racial Other	6% 2%
Ethnicity (% Hispanic))	5%
Child Population		15,060
Per Capita Income	\$	38,158
Poverty Rate	All Ages Children	12% 17%
Grandparents Raising Grandchildren		482

Agency Response SFY 2023

Reports Scre	ened-In by Agency	567
Ву Туре	Physical Abuse	20%
	Neglect	43%
	Sexual Abuse	6%
	Emotional Maltreatment	1%
	Multiple Allegations	14%
Fami	ly in Need of Services, Dependency, Other	15%
By Category	Abuse or Neglect (Traditional Response)	47%
	Abuse or Neglect (Alternative Response)	39%
	Dependency	5%
	Family in Need of Services	9%

Cases Transferred to Ongoing

Children in Custody	SFY 2022	SFY 2023	Change
Total in custody anytime during year	89	101	13%
Rate per 1,000 children	5.9	6.7	14%

Permanency


Children who gained			
permanency through	SFY 2022	SFY 2023	Change
Reunification	20	13	-35%
Guardianship	1	0	-100%
Custody to Relative	4	8	100%
Adoption	5	6	20%
Children waiting to be adopted	9	10	11%
Youth Aged Out of Care			
	SFY 2022	SFY 2023	Change
Number Aged Out	3	5	67%

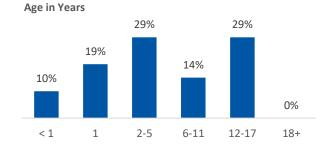
PCSAO Factbook: State and County Profiles

47

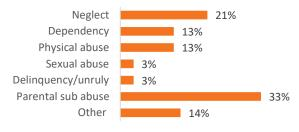
Children Served	On 7/1/2022	2	On 7/1/202	3
Total	115		138	
In Custody	55	48%	63	46%
In Home	60	52%	75	54%

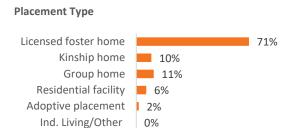
Profile of Children in Custody on 7/1/2023





Primary Reason for Removal

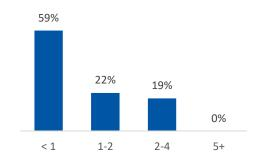




Type of Custody

76%	
19%	
5%	
5%	

Years in Custody

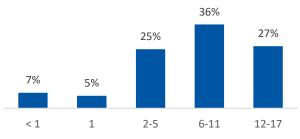


Profile of Children in Home on 7/1/2023

Gender	
Female	49%
Male	51%
Race	
White	52%
African American	19%
Multiracial	29%
Other	0%
Ethnicity (% Hispanic)	3%







Erie County Job & Family Services, 221 W. Parish Street, Sandusky, OH 44870, (419) 626-6781

For data sources and notes, go to https://www.pcsao.org/pdf/factbook/2023/Sources.pdf



Contact Information